Story Star Blastoff

Theme: Plants of the World Phonics Focus: Vowel Teams Review

READ: The World of Bamboo by Margaret Williamson

Have your child read aloud to you, reading the words they can while you help with challenging new words. Encourage them to solve unfamiliar words using the patterns they know, as well as use the pictures for more detail. Learning to read is all about building your toolkit of known words and sounds!

Extension Activity:

Work through the included activities at your child's pace. They should be challenged, but not frustrated, and these activities do not need to be done in one sitting. Directions are included for each activity. If your child has trouble, that's okay! You can help them, just try not to give them the answer. They should be doing most of the work.

READ: Before the Seed by Susannah Buhrman-Deever


Read this book to your child. If able, let them read to you, or take turns. Along the way, talk with your child about what is happening and how they feel about the story. Ask questions like: why do you think the character did that? How would you solve this problem? What is the story trying to teach us? What was your favorite part of the story? All questions are good questions.

WRITE and DRAW: If you had to be a plant, which would you choose to be?

You can use notebook paper or the writing templates provided on our website. As your child writes, let them get their full thought down on paper before you correct anything. This is how they become a writer! As they spell, encourage them to use the rules they know. This is called invented spelling. Even if it doesn't look like what an adult would write, they are still practicing their phonics. Illustrations are always welcome!

Words to Know

Some words have vowel teams. Vowel teams are two letters that have one sound. Look at the pictures. Say the words. Listen for the long-*a* sound. Underline *ai* and *ay*.



Word Sort

Look at the words above. Write them in the boxes.

Words With ai	Words With ay

Page I **My Checklist** Check each activity when you complete it. Page I _____ Words to Know ____ Word Sort Page 2 _____ Play Time _____ Missing Letters Page 3 _____ Spelling Scramble _____ Shape Match ____ Challenge Word Page 4 _____ Fill-In Story _____ What Am I? ____ Extra! Page 5 Review


Vowel Teams

(ai, ay

_____ Date ____

Play Time

It's time to play! Say the name for each picture. Circle the word, then write it. Use the words to tell a story.



Page 2


Missing Letters

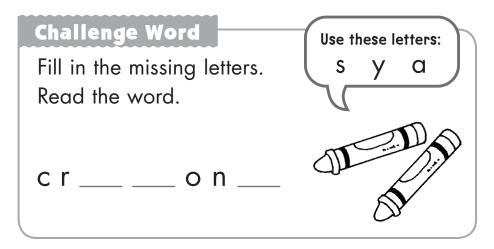
Look at the

_____ Date _____

Spelling Scramble

Say the name for each picture. Unscramble the letters to spell the word.





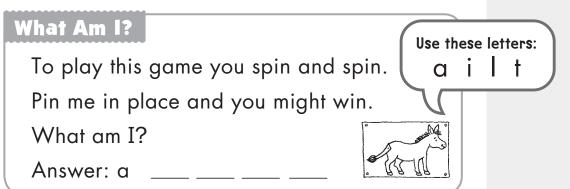
Vowel Teams (*ai*, ay)

Page 3

Shape Match

Look at each word. Find the matching shape. Fill in the letters. Read the words.

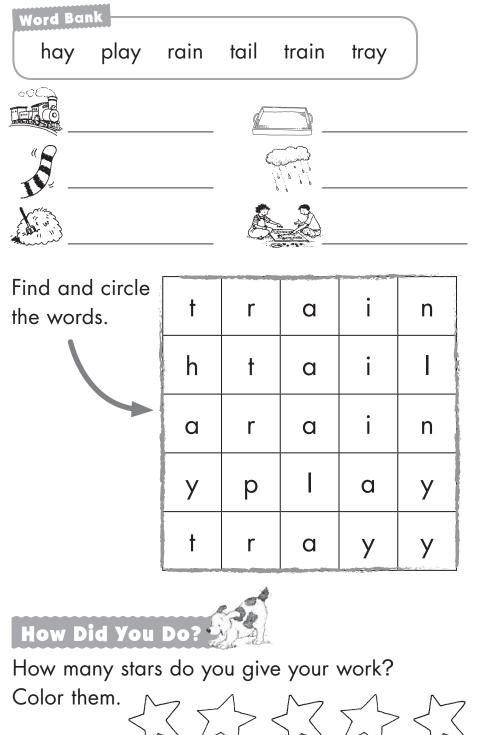
day way
tail



_____ Date __

Word Hunt

Write the word for each picture. Use the Word Bank.



Vowel Teams (ai, ay) Page 5 (Review)

Bubble Time 🌑


Say the name for each picture. Fill in the O to spell each word. Write the letters in the blanks.



_____ Date ___

Words to Know

Some words have vowel teams. Vowel teams are two letters that have one sound. Look at the pictures. Say the words. Listen for the long-*e* sound. Underline *ea* and *ee*.



Word Sort

Look at the words above. Write them in the boxes.

Words With E						

	Words With EE							
-								
-								
-								

My Checklist Check each activity when you complete it.							
you complete in							
Page I							
Words to Know							
Word Sort							
Page 2							
In the Garden							
Missing Letters							
Page 3							
Make New Words							
Two-Way Words							
Challenge Word							
Page 4							
Fill-In Story							
Extra!							

Vowel Teams

(ea, ee)


Page I

Page 5

_____ Review

In the Garden

What's growing in this garden? Say the name for each picture. Circle the word, then write it. Use the words to tell a garden story.




Page 2 **Missing Letters** Look at the picture. Fill in the missing letters. Use the Letter Bank. Read the sentence. Letter Bank g e a I wish ice cr ____ m grew in ardens!

Vowel Teams

(ea, ee)

Make New Words

Put letters together from each box to make words. Use the letters more than once. Write your words.






Page 3

Two-Way Words

Fill in the letter that spells a word each way. Use the Letter Bank.



_____ Date _____

bees

Fill-In Story

Look at the Word Bank. Use the words to fill in the blanks. Then read the story!

Word Bank

sleep sweet three

Sweet Dreams


"Little Bear, it's time for bed," said Mama Bear.

"_____ dreams."

"One, two, _____. Counting will

help me _____," said Little Bear.

"Are you counting sheep?" asked Mama Bear.



Extra! Look at the Word Bank. Write the word that tells how many.

Vowel Teams

(ea, ee)

Page 4



Word Bank

bean

feet

bee

leaf

_____ Date _

read

tree

Vowel Teams (*ea*, *ee*)

Page 5 (Review)

Bubble Time 🌑

Say the word for the picture. Fill in the \bigcirc for the word.

I	е	а	f	t
r	d	b	С	r
е	а	е	С	е
а	е	е	С	е
d	f	е	е	t
b	е	а	n	†




How many stars do you give your work? Color them. dripdream

🔾 bean

Words to Know

Some words have vowel teams. Vowel teams are two letters that have one sound. Look at the pictures. Say the words. Listen for the *oa*, *oe*, and *ow* sounds. Underline *oa*, *oe*, and *ow*.



Look at the words above. Write them in the boxes.

Words With **O**

Words With **O**

Words With **OW**


(00	, oe, ow)
	Page I
✔ Ch activ	y Checklist neck each ity when complete it.
Page	I
	Words to Know
	Word Sort
Page	2
	Four Seasons on a Farm
	Missing Letters
Page	3
	What's the Word?
	Make New Words
	Challenge Word
Page	4
	Riddle Time
	What Doesn't Belong?
Page	5
	Review

Vowel Teams

_____ Date ____

Four Seasons on a Farm

What happens all year on the farm? Look at each picture. Circle the word, then write it. Use the words to tell a story about the farm.



Vowel Teams (*oa, oe, ow*)

Page 2

Missing Letters

Look at the picture. Fill in the missing letters. Use the Letter Bank. Read the sentence.

Letter Bank
A baby
horse is a
fI.

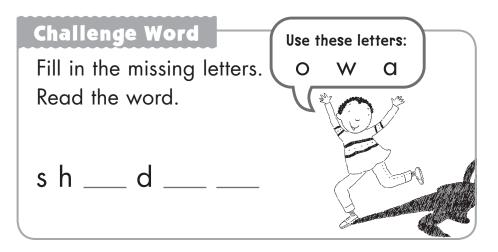
What's the Word?

Read each clue. Write the answer. Use the Word Bank.



Word Bank foal blow oat slow toe

- 1. Not fast: _____
- 2. Something to eat: _____meal
- 3. The name for a young horse: _____
- 4. Has the little word *low*:
- 5. Sounds the same as tow: _____




Vowel Teams (oa, oe, ow)

Page 3

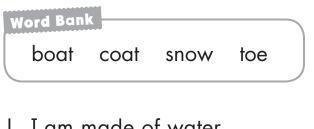
Make New Words

Look at each picture. Read the word. Change one letter to make a new word. Use the Letter Bank.



Riddle Time

Read the riddles. Look at the pictures. Fill in the missing words. Use the Word Bank.



I. I am made of water

But you can't pour me.

I am _____.

2. When you are cold,

I am warm.

I am a _____.

3. I am part of a foot

But I'm not an inch.

I am a _____.

4. A ship is bigger than me But we both go on the sea.

I am a _____.












Page 4

What Doesn't **Belong?**

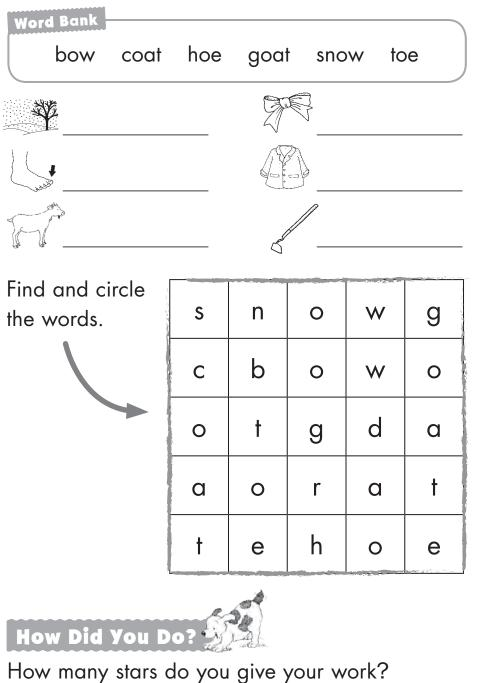
Look at each picture. Say the words. X the word that does not belong.



Word Hunt

Color them.

Write the word for each picture. Use the Word Bank.



Vowel Teams (*oa, oe, ow*)

Page **5** (Review)

Bubble Time 🌑

Read the sentence. Fill in the \bigcirc for the missing letters. Write the letters in the blanks.



A lamb gr____s up to be a sheep. O oa O ow

5.7

Deep in the Hole

o_e oa, ow

Some of the common spellings for **long vowel sounds** are:

a_e	e_e	i_e
ai, ay	ea, ee	y, igh

Read and copy each list word. Circle the letters that make the long vowel sound. Then organize the list words by their long vowel sounds.

	List Words		long- <i>a</i> sound	long- <i>i</i> sound
1.	deep	1		
2.	hole	2		
3.	ride	3		
4.	meal	4		long- <i>o</i> sound
5.	snail	5	long- <i>e</i> sound	
6.	blow	6		
7.	game	7		
8.	lay	8		
9.	goat	9		
10.	might	10		
T	Challenge Words	3		Sign
11.	globe	11	and the first	
12.	became	12	•	
13.	smile	13		
ÎÌ	Unscramble the le	etters to spell list words	S.	
1.	bowl	2. alins	_ 3. meç	ga
4.	alem	5. yal	6. deir	
7.	tago	8. leoh	9. gith	m
Q	The snail might lay	deep in the hole.	10. epe	d
9	<i>V</i>			

Write	<i>c</i>							-	-								
4	e foi	ur se	entei	nce	s usi	ng d	at le	east i	two	list v	• ((vorc	ds.					
Cra	ck tl	he c	code	e to	spe	ll ec	hch	list v	/ord								
1	2	3	4	5	6	7	8	9	10	11	12	13	14	15	16	17	
g	a	W	r	S	n	i	I	У	d	р	0	t	b	m	h	е	
1–2–1	5–1	7			6	. 16	5–12	2 -8 -1	17							\sim	
 8-2-9	>				8	. 15	5–17	-2-8	3			E	لي ب ب	- CA		5	
1–12-	-2–1	3			10. 10–17–17–11									X		0	0
15–7-	-1–1	6–1	3		12. 4–7–10–17							0	e Dr			Sant No	
14–8-	-12–	3			14	. 5-	-6–2	-7-8	3				C	D	n	n ((C Second
•	Cra 1 g 1-2-1 8-2-9 1-12- 15-7-	Crack ti 1 2 g a 1-2-15-1 8-2-9 1-12-2-1 15-7-1-1	Crack the c 1 2 3 g a w 1-2-15-17 8-2-9 1-12-2-13	Crack the code 1 2 3 4 g a w r 1-2-15-17 8-2-9 1-12-2-13 15-7-1-16-13	Crack the code to 1 2 3 4 5 g a w r s 1-2-15-17 8-2-9 1-12-2-13 15-7-1-16-13	Crack the code to spe 1 2 3 4 5 6 g a w r s n 1-2-15-17 6 8-2-9 8 1-12-2-13 10 15-7-1-16-13 12	$ \begin{array}{c ccccccccccccccccccccccccccccccccccc$	Crack the code to spell each 1 2 3 4 5 6 7 8 g a w r s n i 1 1-2-15-17 6. 16-12 8-2-9 8. 15-17 1-12-2-13 10. 10-17 15-7-1-16-13 12. 4-7-1	Crack the code to spell each list w 1 2 3 4 5 6 7 8 9 g a w r s n i l y 1-2-15-17 6. 16-12-8-1	Crack the code to spell each list word 1 2 3 4 5 6 7 8 9 10 g a w r s n i I y d 1-2-15-17 6. 16-12-8-17 8-2-9 8. 15-17-2-8 1-12-2-13 10. 10-17-17-11 15-7-1-16-13 12. 4-7-10-17	Crack the code to spell each list word. 1 2 3 4 5 6 7 8 9 10 11 g a w r s n i l y d p 1-2-15-17 6. 16-12-8-17 8-2-9 8. 15-17-2-8 1-12-2-13 10. 10-17-17-11 15-7-1-16-13 12. 4-7-10-17	Crack the code to spell each list word. 1 2 3 4 5 6 7 8 9 10 11 12 g a w r s n i 1 y d p o 1-2-15-17 6. 16-12-8-17 8-2-9 8. 15-17-2-8 1-12-2-13 10. 10-17-17-11 15-7-1-16-13 12. 4-7-10-17	Crack the code to spell each list word. 1 2 3 4 5 6 7 8 9 10 11 12 13 g a w r n i l y d p o t $1-2-15-17$ $6.$ $16-12-8-17$ $6.$ $16-12-8-17$ $8-2-9$ $8.$ $15-17-2-8$ 26 $1-12-2-13$ $10.$ $10-17-17-11$ 26 $15-7-1-16-13$ $12.$ $4-7-10-17$ 0	Crack the code to spell each list word. 1 2 3 4 5 6 7 8 9 10 11 12 13 14 g a w r s n i l y d p o t b $1-2-15-17$ $6.$ $16-12-8-17$ $6.$ $16-12-8-17$ $8-2-9$ $8.$ $15-17-2-8$ 4.7 4.7 $1-12-2-13$ $10.$ $10-17-17-11$ 4.7 $15-7-1-16-13$ $12.$ $4-7-10-17$ 6.7	Crack the code to spell each list word. 1 2 3 4 5 6 7 8 9 10 11 12 13 14 15 g a r s n i l y d p o t b m $1-2-15-17$ $6.$ $16-12-8-17$ $6.$ $16-12-8-17$ $6.$ $16-12-8-17$ $8-2-9$ $8.$ $15-17-2-8$ $4.$ $6.$ $10-17-17-11$ $6.$ $16-17-17-11$ $1-12-2-13$ $10.$ $10-17-17-11$ $6.$ $16-17-17-17$ $6.$ $10-17-17-17$ $6.$	Crack the code to spell each list word. 1 2 3 4 5 6 7 8 9 10 11 12 13 14 15 16 g a w r s n i l y d p o t b m h $1-2-15-17$ $6.$ $16-12-8-17$ $6.$ $16-12-8-17$ $6.$ $16-12-8-17$ $8-2-9$ $8.$ $15-17-2-8$ $10.$ $10-17-17-11$ $10.$ $10-17-17-11$ $10.$ $10-17-17-11$ $0.$ <	Crack the code to spell each list word. 1 2 3 4 5 6 7 8 9 10 11 12 13 14 15 16 17 g a r s n i j d p o t b m h e $1-2-15-17$ $6.$ $16-12-8-17$ $6.$ $16-12-8-17$ $6.$ $16-12-8-17$ $8-2-9$ $8.$ $15-17-2-8$ $1-12-2-13$ $10.$ $10-17-17-11$ $10.$ $10-17-17-11$ $15-7-1-16-13$ $12.$ $4-7-10-17$ $0.$

 \Rightarrow Write the challenge word that belongs in each group.

become, becoming,	map, atlas,	smirk, frown,

On another sheet of paper, write a definition for each list word.

270	Answer Key

Page 24

long a: snail, game, lay; long e: deep, meal; long i: ride, might; long o: hole, blow, goat; 1. blow; 2. snail; 3. game; 4. meal; 5. lay; 6. ride; 7. goat; 8. hole; 9. might; 10. deep

Page 25

5. game; 6. hole; 7. lay;
 8. meal; 9. goat; 10. deep;
 11. might; 12. ride;
 13. blow; 14. snail;
 became, globe, smile